# DAIMLERCHRYSLER

DaimlerChrysler India Private Limited

Pune, February 7, 2002

All Workshop Managers DC India dealerships / ASC

#### Customer Satisfaction Campaign - Rettrofitment of emergency drain valve on the air/water collector box, Model W 220 / W 215

Dear All,

In isolated cases, it has been observed that the leaves & dust particles settle in the drainpipe, thus clogging the free water passage of the air/water collector box. In the rainy season, this results into the seepage of rain water in the passenger compartment causing extensive damage especially to the blower motor and other electronic components, apart from the inconveniences to our esteemed Customers.

For the above mentioned complaint, you may recollect that we had sent Service Information (S.I. no. 83/002 dated 22<sup>nd</sup> June' 2001) regarding regular cleaning of the drain valve.

We were also investigating the matter in co-ordination with DCAG, for further improvement in attending to this complaint. In view of this, an emergency drain valve has been developed for right hand drive vehicles, which is to be retrofitted on the air/water collector box. (Please note that for W 220 from VIN. approx. 278000 & for W215 from VIN approx. 025600 all RHD vehicles have been equipped with this emergency drain).

Enclosed please find a special working instruction for retrofitting the emergency drain valve. Please make sure that you clean the drain valve as mentioned in the above Service Information along with this Customer Satisfaction Campaign. Also, please note that work is to be conducted during the vehicle's next visit to the workshop and it is not necessary to call for this purpose alone.

Cont...2

DaimlerChrysler India Private Limited. Registered Office, Corporate Office & Works: Sector 15-A, Chikhali Village, Pimpri, Pune 411 018 (India) Phone: (+91) 20 7470810 Fax: Managing Director & CEO: (+91) 20 7477257, Marketing: (+91) 20 7478222, Production: (+91) 20 7478780, Finance and Controlling (+91) 20 7478748, Corporate Affairs: (+91) 20 7473597, Human Resources: (+91) 20 7473618

A Company of the DaimlerChrysler Group



(A) Mercedes-Benz – are registered trademarks of DaimlerChrysler AG, Stuttgart, Germany

Operation text and flat rates: Rettrofitment of emergency valve on air/water collector box

Operation no. - 83 0000 99

Flat rates – Basic work 1.2 Hrs.

Damage code - 0 83 000 01 7

A warranty / goodwill claim for the cost of labour and material can be submitted through the usual warranty process channel quoting the accounting no. 83 000 01

Please place the order for sufficient quantity of the emergency valves (part no. A 140 832 00 84) which will enable you to carry out this Customer satisfaction campaign immediately during the visit of affected vehicles in your workshop.

Completion deadline -

This Customer satisfaction campaing should be completed by the end of May' 2002

Please acknowledge receipt of this letter and also send your report after completion of the job. In case of any queries, please do not hesitate to contact us.

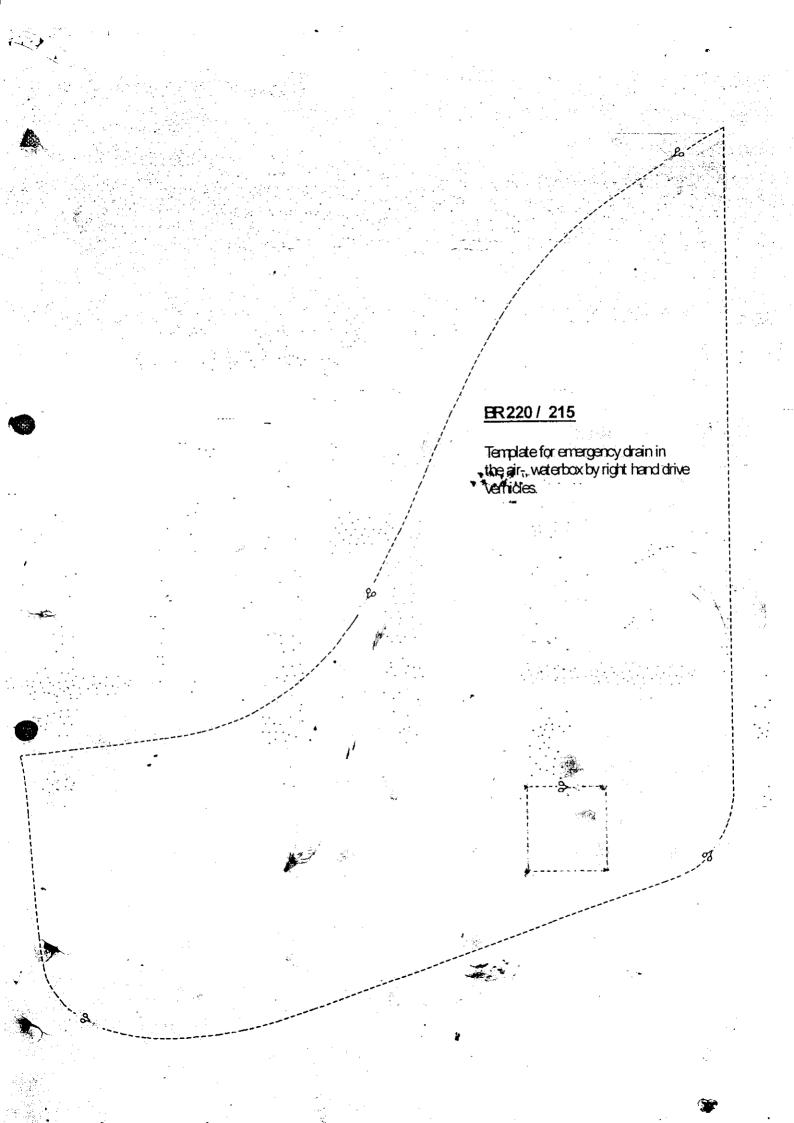
With best regards, DamlerChrysler India Private Limited

A. Faria General Manager Aftersales

D. Chandavarkar Divisional Manager Field Service

Copies - DCIL Service Representatives

- Boriegeel to all initially



# DAIMLERCHRYSLER

Service Information

5 February, 2002

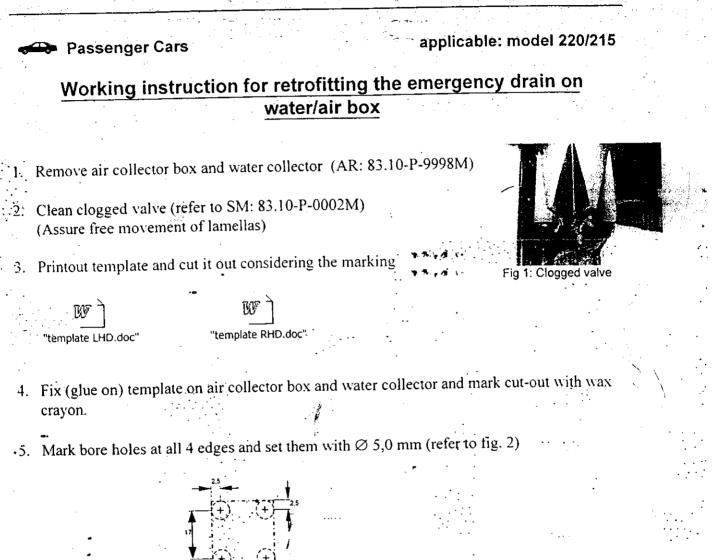


Fig 2: drawing cut-out

- 6. Saw and file out this cut-ou
- 7. Install emergency drain valve (part no. 140 832 00 84)
- 8. Carry out functional check
- 9. Reinstall air collector box and water collector (AR: 83.10-P-9998M)

Mercedes-Benz **Global-Service/ S-Class** 




fig 3: air collector box and water collector

Körber



# DAIMLERCHRYSLER

### **Service Information**

Distribution : Dealers + Service Centres DCIPL Field Service Rep.

27 December, 2004

ſ	x	
ĺ	x	

S. I. No. - IND 68/001

Passenger Car

Applicable to: W 203 / W 211

Kind Attention - Workshop Managers

Remove water drain valves:

We are in receipt of field feedback that most of our W 203, W 211 vehicles are reporting with the complaint of water seepage in the passenger compartment. Upon diagnosis, it is commonly observed that the drain valves are getting clogged and the water is entering the passenger compartment through fuse box or through opening of air inlet for heater box resulting in water accumulation which in turn cause electrical failures. Even after cleaning the drain valve, the same are getting clogged due to dirt. The vehicles are also not reporting to the workshop due to the long service interval. Therefore, instead of cleaning, please remove the drain valves. Please refer attached photographs for location of these valves in C Class vehicles. The opening can be waxed to preserve from rusting due to continuous exposure to water.



W 203 - LHS below battery tray

RHS - below front SAM

80.00

Board of Management : Dr. Klaus-Peter Arnold, Piyush Arora, Hans-Michael Huber (Speaker), Suhas Kadlaskar, Rolf Löffler, Augustus Mallier, Sanjiv Sahajwala (

A Company of the DaimlerChrysler Gr

Registered office, Corporate Office & Works Sector 15-A, Chikhali Pimpri, Pune 411 018 (India) Phone: (+91) 20 27505000 www.mercedes-benz.co.in

Carger

..... 2

The procedure for removing drain valves of E class vehicles is as under:

- 1. Turn steering wheel all the way to the left.
- 2. Loosen screws and expansion rivets on the left fender liner, see Fig. 2.
- Press fender liner to the side using an assembly wedge. Slacken nuts on the valve and remove valve, see Fig. 3.
- 4. Ensure that there are no obstructions in the water drain passage.
- 5. Reassemble left fender liner.
- 6. Loosen screws and expansion rivets on the right fender liner.
- 7. Remove right side drain valve in the same way.







Fig. 1



Fig. 3

3

Board of Management : Dr. Klaus-Peter Arnold, Piyush Arora, Hans-Michael Huber (Speaker), Suhas Kadlaskar, Rolf Löffler, Augustus Mallier, Sanjiv Sahajwala

A Company of the DaimierChrysler Group

Registered office, Corporate Office & Works Sector 15-A, Chikhall Pimpri, Pune 4 11 018 (India) Phone: (+91) 20 27505000 www.mercedes-benz.co.in Hence, during the visits of vehicle for routine Service or repairs, please remove the drain valves of all the vehicles of the above mentioned models. Also A/C water condensation drain valve should also be checked for its alignment and open passage for flow.

Please ensure that your concerned staff is well informed of the above action and they comply with this activity with high diligence.

In case of any queries, please feel free to contact us.

With best regards, DaimlerChrysler India Limited

۱×-

D. Chandavarkar General Manager Aftersales

lah

Ashish Salvi Divisional Manager Field Service

Copies to - DCIPL Service Representatives



Board of Management : Dr. Klaus-Peter Arnold, Piyush Arora, Hans-Michael Huber (Speaker), Suhas Kadlaskar, Rolf Löffler, Augustus Mallier, Sanjiv Sahajwala

A Company of the DaimierChoveler Groun

Registered office, Corporate Office & Works Sector 15-A, Chikhali Pimpri, Pune 41t 018 (India) Phone: (+91) 20 27505000